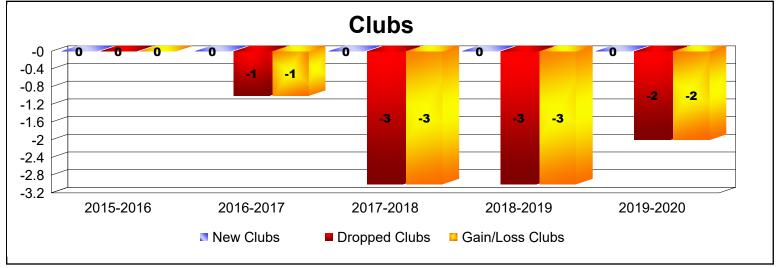
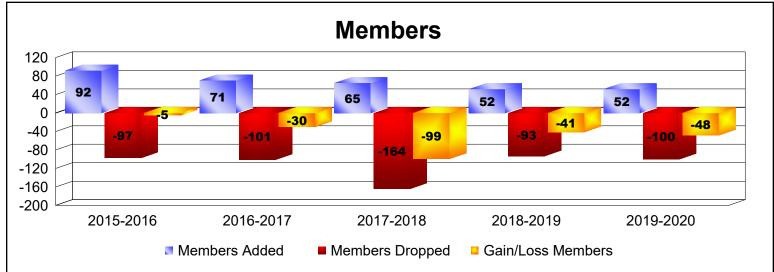
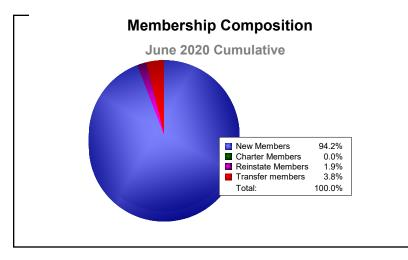
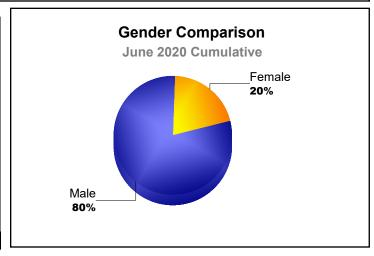
District 9 NW As of June 2020 Cumulative

Year	New Clubs	Dropped Clubs	Gain/ Loss Clubs	New Members	Charter Members	Reinstate Members	Transfer Members	Total Member Added	Total Members Dropped	Gain/ Loss Members
2015-2016	0	0	0	85	1	3	3	92	-97	-5
2016-2017	0	-1	-1	66	0	4	1	71	-101	-30
2017-2018	0	-3	-3	33	3	26	3	65	-164	-99
2018-2019	0	-3	-3	37	2	11	2	52	-93	-41
2019-2020	0	-2	-2	49	0	1	2	52	-100	-48
Average	0	-2	-2	54	1	9	2	66	-111	-45









MBR0065 Page 1 of 1 7/7/2020 3:47:02AM